

CMP: ₹29.00 July 20, 2017

Stock Details

| BSE code | 534109 |
|-----------------------------|----------|
| BSE ID | PYXISFIN |
| Face value (₹) | 10.0 |
| No of shares (m) | 11.5 |
| Market cap (₹ m) | 333.6 |
| 30 days avg. daily vol (No) | 0 |
| Free float (₹m) | 160.1 |

Stock performance (%)

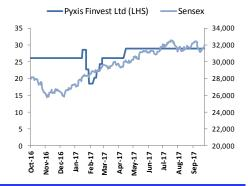
| | 1M | 3M | 12M |
|----------------|-------|--------|--------|
| Absolute | 0.00% | 0.00% | 11.54% |
| Rel. to Sensex | 0.15% | -0.27% | -1.82% |

Shareholding Pattern* (%)

| Promoters | Public | Others |
|-----------|--------|--------|
| 57.13% | 42.87% | |

^{*}As of March 2017

Relative Chart



Source: Bloomberg

Annual result review - March 2017

Pyxis Finvest Ltd reported a 58.5% YoY increase in total income to ₹46.02 million in FY17 from ₹29.04 million in FY16.

EBITDA came in at ₹29.24 million for FY'17 as compared with ₹23.82 million for FY'16.

The company reported a net profit of ₹22.12 million for FY'17 compared to a net profit of ₹14.83 million in the prior fiscal year.

Table1: Key Financials*

| (Y/e March) | FY'15 | FY'16 | FY'17 |
|-------------------|--------|-------|-------|
| Total Income | 17.83 | 29.04 | 46.02 |
| YoY Growth (%) | -25.1% | 62.9% | 58.5% |
| EBITDA | 6.45 | 23.82 | 29.24 |
| EBITDA Margin | 36.2% | 82.0% | 63.5% |
| Dep. & Amor | - | - | = |
| EBIT | 6.45 | 23.82 | 29.24 |
| Interest | - | 0.19 | - |
| PBT | 6.45 | 23.63 | 29.24 |
| TAX | 2.00 | 8.80 | 7.12 |
| Net Profit | 4.45 | 14.83 | 22.12 |
| Net Profit Margin | 25.0% | 51.1% | 48.1% |
| EPS (₹) | 0.39 | 1.29 | - |

Source: Company, Karvy Investment Advisory

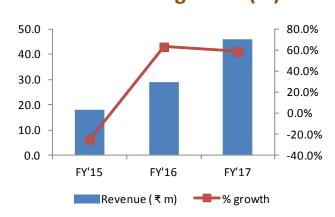


^{*}All figures are in ₹ millions except per share data

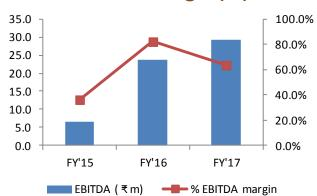


Financial Snapshot

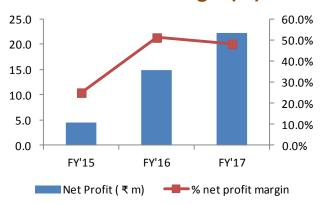
Revenue growth (%)



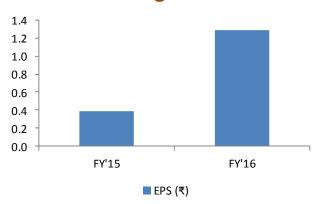
EBITDA margin (%)



Net Profit Margin (%)



Earnings Per Share



Source: Karvy Investment Advisory

DISCLAIMER

Karvy Investment Advisory Services Ltd (KIASL), an entity of the Karvy Group, has taken utmost care to ensure accuracy and objectivity while writing this report based on publicly available information or from sources considered reliable. However, neither the accuracy nor completeness of information contained in this report is guaranteed. Opinions expressed herein are our current opinions as on the date of this report. Nothing in this report can be construed as either investment or any other advice or any solicitation, whatsoever. The subscriber/user assumes the entire risk of any use made of this report or data herein. KIASL specifically states that it or any of its entities or employees do not have any financial liabilities whatsoever to the subscribers / users of this report. This report is for personal information of the authorized recipient in India only. This report or any part of it should not be reproduced or redistributed or communicated directly or indirectly in any form to any other person or published or copied for any purpose.

DISCLOSURE

Please refer to our detailed disclaimer mentioned on the last page of the initial report on this company.

PUBLISHED BY

KIASL is a part of the Karvy Group, a premier integrated financial services provider. We offer a wide array of investment advisory services including Comprehensive Financial Planning, Wealth Review and Investment Strategy services, Equity Review and Investment Strategy, Mutual Fund Review and Investment Strategy, Wealth Advice Package, and Wealth Planning for Retired Individuals.

Head Office: 46, Avenue 4, Street No.1, Banjara Hills, Hyderabad, 500034, Telangana, India. Tel: +91-40-23312454 | www.karvy.com |

